



CONFIDENCE OF GLASS

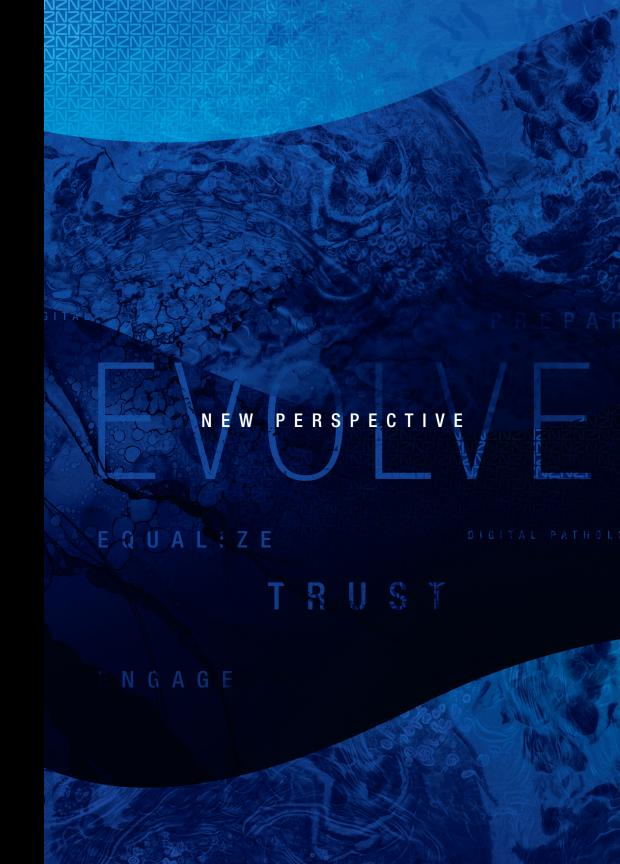
S 3 6 0 M D

Introducing the NanoZoomer S360MD Slide scanner system. The NanoZoomer S360MD Slide scanner and NZViewMD Software are part of a masterfully engineered digital pathology system that supports pathologists in the visualization and interpretation of formalin-fixed, paraffin embedded (FFPE) samples. Evolve your pathology practice from glass to digital with the integration of the NanoZoomer S360MD into your pathology workflow and experience the reliability, performance and image quality that is the foundation of all Hamamatsu products.



CONFIDENCE OF G

LEARN MORE AT



High capacity

360-slide capacity (12 cassettes, 30 slides each)

High speed scanning

30 seconds/slide (40x mode, 15 mm x 15 mm tissue, 5 focus points)

High throughput

82 slides/hour (40x mode, 15 mm x 15 mm tissue, 5 focus points)

Versatile magnification

20x and 40x modes

Customizable interoperability

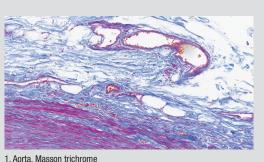
Open platform allows connectivity to a variety of PACS, LIS, workflow partners and image storage systems

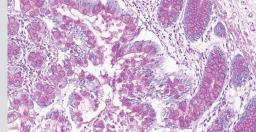
Selectable workflow

Fully and semi-automated scanning options with assistance for image quality check

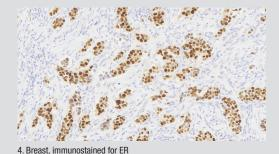
Intuitive software system

Includes NZAcquireMD and NZViewMD software for capturing and viewing images with ease



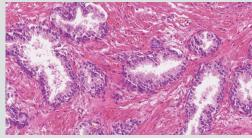


2. Colon, PAS



3. Liver, Azan





6. Prostate. HE

Equalize

Simplify equitable patient care through the power of digital pathology.

Engage

Enhance your organization's value with connected, consultative, cutting-edge, precision digital pathology.

Prepare

Establish state-of-the-art digital pathology capabilities that enable rapid and targeted responses to unexpected new pathology challenges.





plug into the digital revolution.

Share

Readily exchange with the world-wide community of pathologists and specialists to enhance patient outcomes.

Trust

Experience the remarkable image clarity and system reliability of a digital pathology instrument built on 60 years of imaging experience and 15 years of dedication to academic pathology.





Evolve

Break free from reliance on glass and



ADVANTAGES OF DIGITAL CONFIDENCE OF GLASS

Intended Use

NanoZoomer[®] S360MD Slide scanner system ("NanoZoomer[®] System") is an automated digital slide creation, viewing, and management system. The NanoZoomer[®] System is intended for in vitro diagnostic use as an aid to the pathologist to review and interpret digital images of surgical pathology slides prepared from formalin-fixed paraffin-embedded ("FFPE") tissue. The NanoZoomer[®] System is not intended for use with frozen section, cytology, or non-FFPE

hematopathology specimens. The NanoZoomer® System comprises the NanoZoomer S360MD Slide scanner, the NZViewMD Software and the JVC Kenwood JD-C240BN01A display. The NanoZoomer® System is for creation and viewing of digital images of scanned glass slides that would otherwise be appropriate for manual visualization by conventional light microscopy. It is the responsibility of a qualified pathologist to employ appropriate procedures and safeguards to assure the validity of the interpretation of images obtained using NanoZoomer® System.

NanoZoomer is a registered trademark of Hamamatsu Photonics K.K. (EU, Japan, UK, USA)

The product and software package names noted in this brochure are trademarks or registered trademarks of their respective manufacturers.

• Subject to local technical requirements and regulations, availability of products included in this brochure may vary. Please consult with your local sales representative.

• The product described in this brochure is designed to meet the written specifications, when used strictly in accordance with all instructions.

© 2022 Hamamatsu Photonics K.K.

HAMAMATSU PHOTONICS K.K. www.hamamatsu.com

Manufacturer

HAMAMATSU PHOTONICS K.K., Systems Division Joko Factory

812 Joko-cho, Higashi-ku, Hamamatsu-City, Shizuoka-Pref. 431-3196, Japan Telephone: (81)53-431-0124, Fax: (81)53-433-8031 Email: export@sys.hpk.co.jp

Distributor

HAMAMATSU CORPORATION

360 Foothill Road, Bridgewater, NJ 08807, USA Telephone: (1)908-252-7771 Email: NDPSupport@hamamatsu.com

Cat. No. SBIS0139E01 SEP/2022 HC Created in the USA

